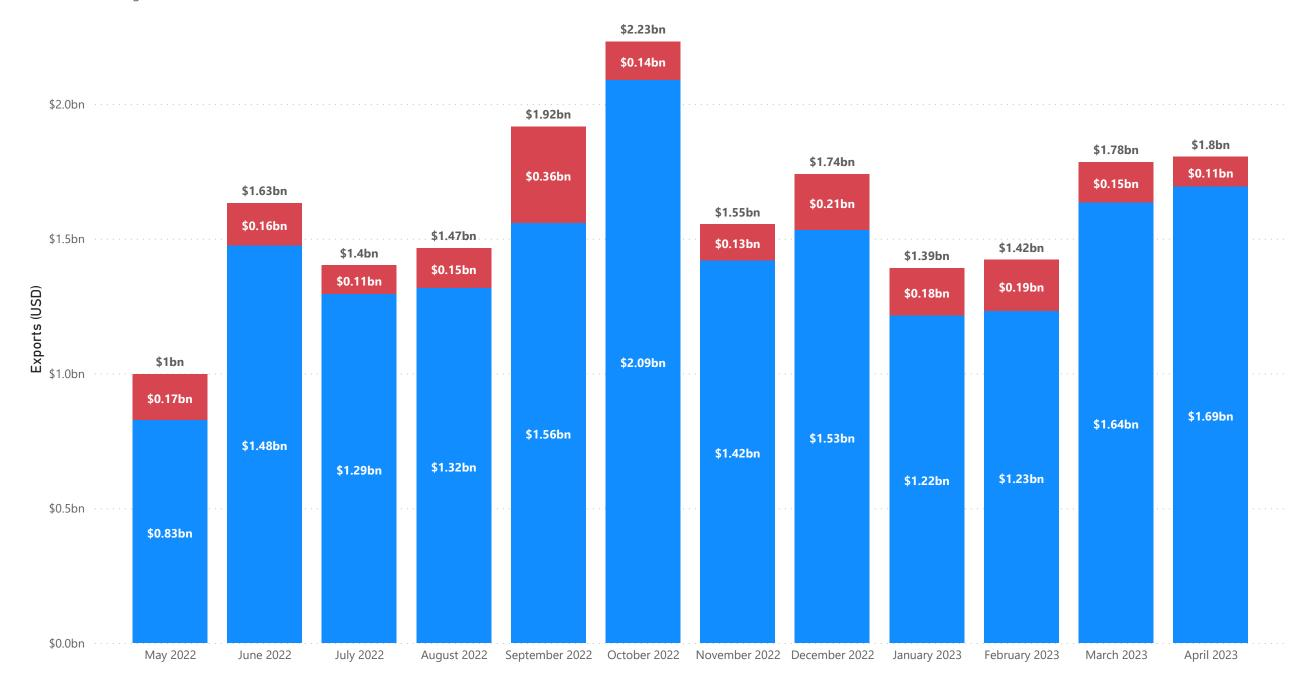
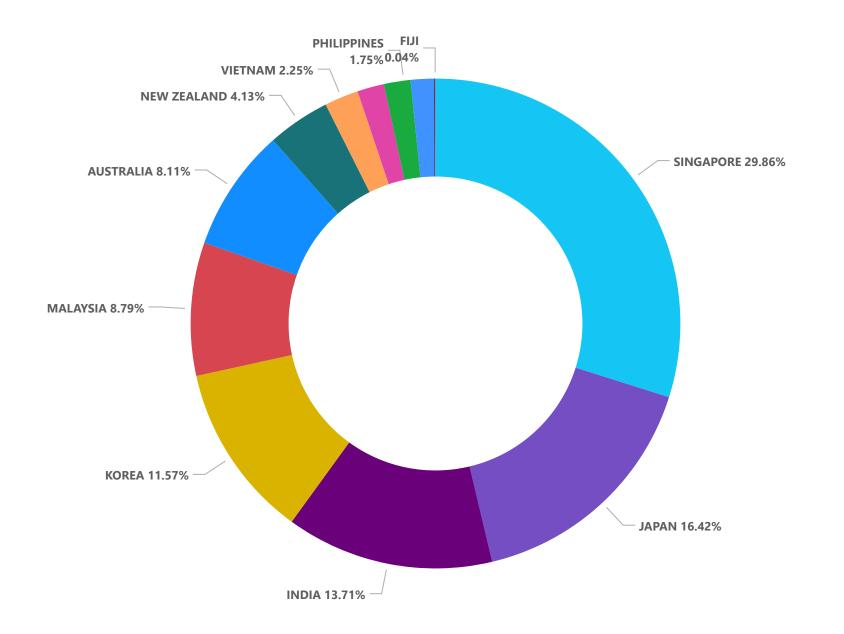
U.S. Aerospace and Defense Exports to the IPEF Countries (May 2022 - April 2023)

● Civil Aircraft, Engines, and Parts ● Defense



U.S. Civil Aircraft, Engines, & Parts Exports to the IPEF Countries (May 2022 - April 2023)

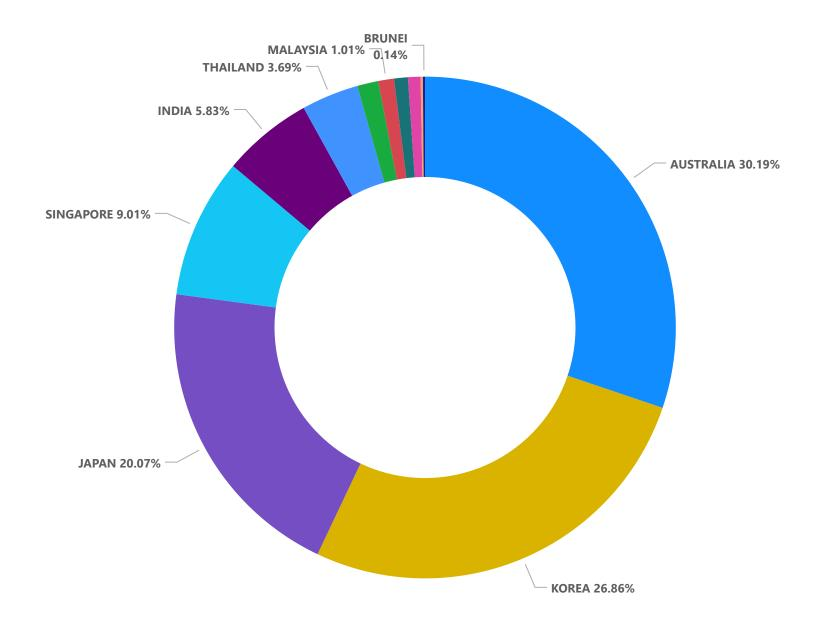


PARTNER
SINGAPORE
JAPAN
●INDIA
KOREA
MALAYSIA
AUSTRALIA
NEW ZEALAND
VIETNAM
INDONESIA
PHILIPPINES
THAILAND
BRUNEI

FIJI

PARTNER	Civil Aircraft/Engines/Parts
SINGAPORE	\$5,165,191,679
JAPAN	\$2,839,272,664
INDIA	\$2,371,203,709
KOREA	\$2,001,603,343
MALAYSIA	\$1,519,564,542
AUSTRALIA	\$1,402,799,048
NEW ZEALAND	\$714,705,905
VIETNAM	\$389,777,145
INDONESIA	\$306,855,289
PHILIPPINES	\$302,705,812
THAILAND	\$263,857,166
BRUNEI	\$10,947,433
FIJI	\$7,178,383

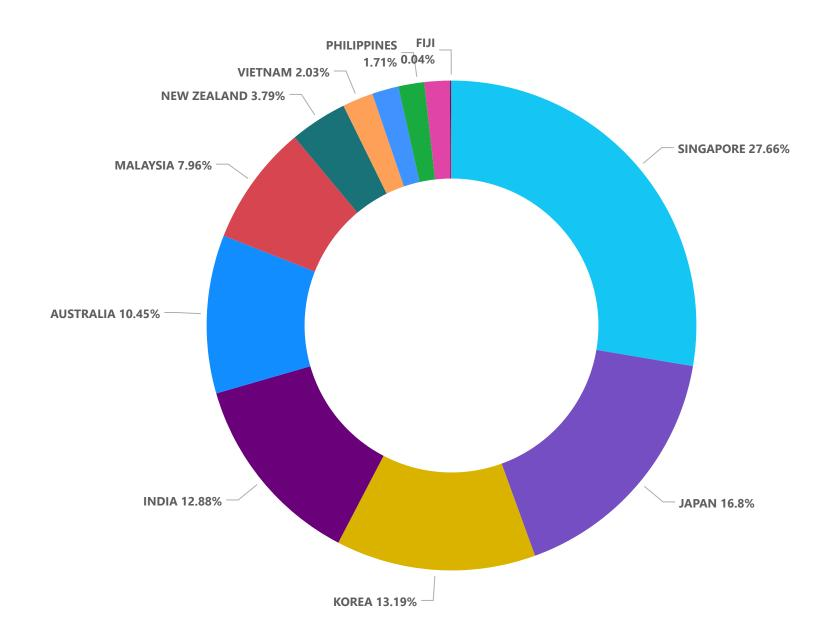
U.S. Defense Exports to the IPEF Countries (May 2022 - April 2023)



PARTNER
AUSTRALIA
KOREA
JAPAN
SINGAPORE
●INDIA
THAILAND
PHILIPPINES
MALAYSIA
• NEW ZEALAND
INDONESIA
VIETNAM
BRUNEI
• FIJI

PARTNER	Defense •
AUSTRALIA	\$617,840,635
KOREA	\$549,534,178
JAPAN	\$410,758,805
SINGAPORE	\$184,332,749
INDIA	\$119,391,247
THAILAND	\$75,455,386
PHILIPPINES	\$27,850,324
MALAYSIA	\$20,720,899
NEW ZEALAND	\$18,180,598
INDONESIA	\$16,484,130
VIETNAM	\$2,952,103
BRUNEI	\$2,799,087
FIJI	\$0

U.S. Civil Aerospace and Defense Exports to the IPEF Countries (May 2022 - April 2023)

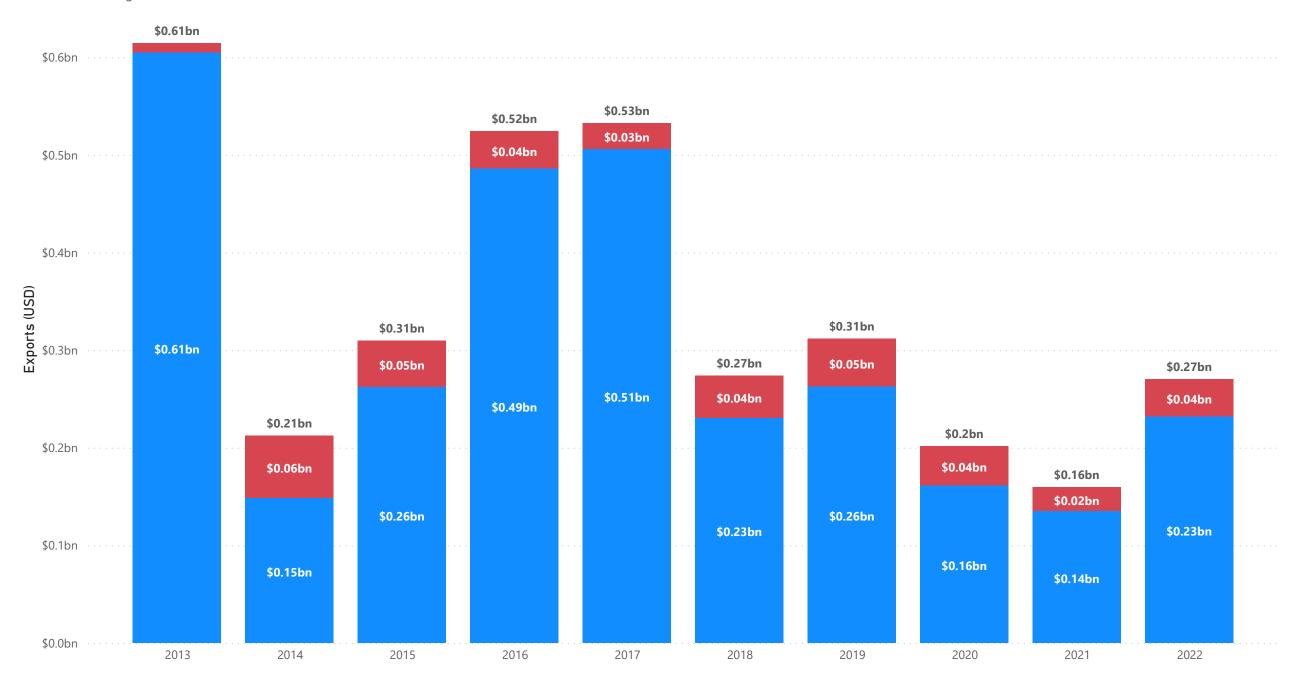


PARTNER
SINGAPORE
JAPAN
KOREA
●INDIA
AUSTRALIA
MALAYSIA
• NEW ZEALAND
VIETNAM
THAILAND
PHILIPPINES
INDONESIA
BRUNEI
● FIJI

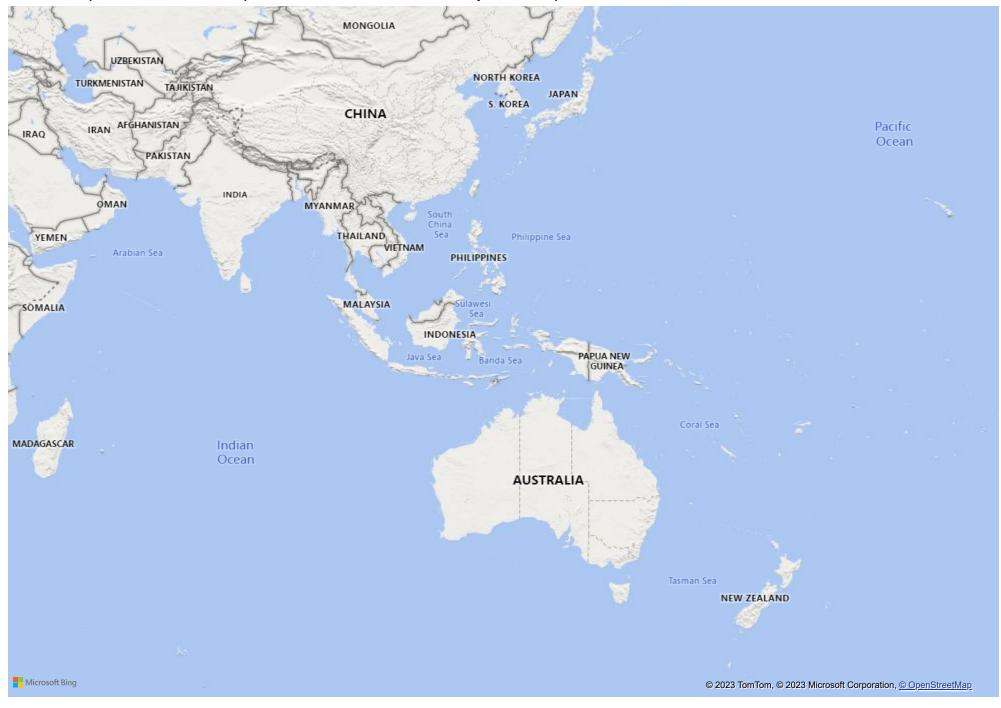
PARTNER	Civil Aerospace & Defense
SINGAPORE	\$5,349,524,428
JAPAN	\$3,250,031,469
KOREA	\$2,551,137,521
INDIA	\$2,490,594,956
AUSTRALIA	\$2,020,639,683
MALAYSIA	\$1,540,285,441
NEW ZEALAND	\$732,886,503
VIETNAM	\$392,729,248
THAILAND	\$339,312,552
PHILIPPINES	\$330,556,136
INDONESIA	\$323,339,419
BRUNEI	\$13,746,520
FIJI	\$7,178,383

U.S. Civil Aerospace and Defense Exports to the Philippines (2013-2022)

● Civil Aircraft, Engines, and Parts ● Defense



Civil Aerospace and Defense Exports to the IPEF Countries (May 2022 - April 2023)



PARTNER	Civil Aerospace & Defense
SINGAPORE	\$5,349,524,428
JAPAN	\$3,250,031,469
KOREA	\$2,551,137,521
INDIA	\$2,490,594,956
AUSTRALIA	\$2,020,639,683
MALAYSIA	\$1,540,285,441
NEW ZEALAND	\$732,886,503
VIETNAM	\$392,729,248
THAILAND	\$339,312,552
PHILIPPINES	\$330,556,136
INDONESIA	\$323,339,419
BRUNEI	\$13,746,520
FIJI	\$7,178,383