

# FAST FACTS: UNITED STATES TRAVEL AND TOURISM INDUSTRY

**Industry** (2021; latest data available)

- 2.2% of GDP
- 7.4 million jobs
  - 4.8 million direct; 2.6 million indirect
  - 710 thousand total jobs supported by tourism exports
- \$1.7 trillion in total travel & tourism output
  - \$987.7 billion direct; \$716.3 billion indirect

## International Trade (2022)

- \$164.5 billion international spending in U.S. (Exports)
- \$3.2 billion surplus
- Travel and tourism receipts: 18% of U.S. services exports
- Travel and tourism receipts: 5% of all U.S. exports

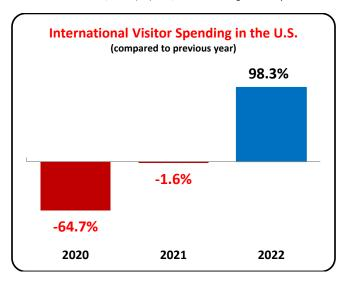
#### Market Share (2022)

- 5.5% share of world travelers/global arrivals
- The United States ranks 6<sup>th</sup> in terms of total arrivals behind France, Mexico, Spain, Turkey, and Italy, respectively
- The United States leads the world in global tourism receipts (exports), commanding a 11.0% share of world traveler spending in 2021\*
- In fact, U.S. tourism exports totaled nearly double (73% more than) the amount exported by our closest competitor (France)

### U.S. Travel and Tourism-Related Exports (2022)

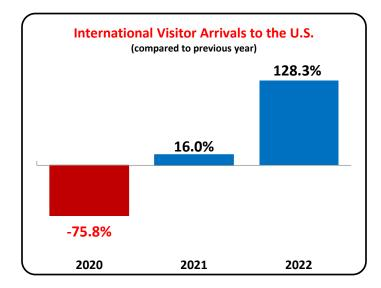
Total:			\$164.5 billion					
	1	Mexico	\$17.9 billion	6	Brazil	\$6.3 billion		
	2	Canada	\$14.7 billion	7	Germany	\$6.0 billion		
	3	China	\$14.0 billion	8	S. Korea	\$5.5 billion		
	4	India	\$13.2 billion	9	France	\$4.8 billion		
	5	U.K.	\$12.2 billion	10	Australia	\$4.5 billion		

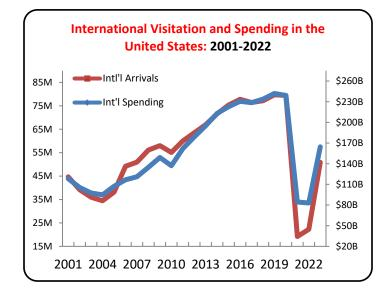
<sup>\*</sup> Total = Travel (for all purposes) + Air Passenger Transportation



### International Visitors to the U.S. (2022)

Total:		Γotal:	50.9 million			
	1	Canada	14.4 million	6	India	1.3 million
	2	Mexico	12.5 million	7	Brazil	1.2 million
	3	U.K.	3.5 million	8	Colombia	944 thousand
	4	Germany	1.5 million	9	S. Korea	920 thousand
	5	France	1.3 million	10	Spain	773 thousand





Sources: U.S. Department of Commerce, International Trade Administration, Industry & Analysis, National Travel and Tourism Office; Bureau of Economic Analysis; Statistics Canada; Instituto Nacional de Estadística y Geografía (INEGI); U.N. World Tourism Organization.

https://www.trade.gov/travel-and-tourism-research

**July 2023** 



<sup>\*</sup>UNWTO global spending figures *exclude* passenger fares, thereby omitting nearly \$12.8 billion (15%) from our country's total in 2021.